
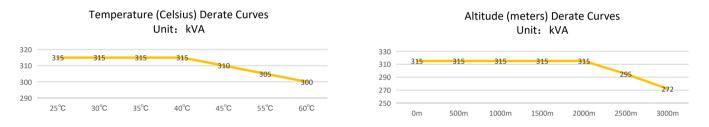


MODEL: LSC315S3-6 Powered by Cummins





MODEL			LSC315S3-6		
Power Pf.0.8	Standby	kVA	315		
		kW	252		
	Prime	kVA	283		
		kW	226		
	Frequency	Hz	60		
	Voltage	V	208/120; 220/127; 416/240; 440/254; 480/277		
	Rated speed	rpm	1800		



Standard reference Conditions:

Standard reference condition 25°C (77°F) air inlet temp, 100m (328ft) A.S.L 30% relative humidity. Fuel consumption data with diesel fuel with specific gravity of 0.85 and conforming to BS 2869: 1998, Class A2.

LEES generator sets meet the standards of

ISO9001, CE, BS5000, ISO 8528, ISO 3046, IEC 60034, NEMA MG-1.22.





Standard Features

- LEES Power provides one-source responsibility for the generating system and accessories.
- The generator set and its components are prototype-tested, factory-built, and production-tested.
- The generator set complies with ISO 8528-5, Class G3 requirements for transient performance.
- · The generator set accepts rated load in one step.
- The 60Hz generator set engine is certified by the Environmental Protection Agency (EU or MEP) to conform to EU2、EU3 nonroad emissions regulations.(≤560KW)
- A one-year limited warranty covers all systems and components. Two-, five-, and ten-year extended warranties are also available.

Generator Features

- The brushless, rotating-field generator has broadrange reconnectability.
- The pilot-excited, permanent-magnet generator (PMG)
 provides superior short-circuit capability
- Controllers are available for all applications. See controller features inside.
- The low coolant level shutdown prevents overheating (standard on radiator models only).
- Integral vibration isolation eliminates the need for under-unit vibration spring isolators.
- An electronic, isochronous governor delivers precise frequency regulation.
- Electronic engine controls and a generator microprocessor controller combine to deliver one of the most advanced control systems in today's generator market.



The second second	0	1.61	4.1
Engine	Spec	citica	tions
	opu		

Manufacturer / Model	Cummins 6LTAA8.9-G3
Cylinder No.& Configuration	6 cylinder Diesel L type
Working Mode	Turbocharged and air-cooled charge air
Bore x Stroke	114*145mm
Displacement	8.9L
Compression Ratio	16.6:1
Rated Power	255kW
Rated Speed	1800
Lubrication System	Splash Lubrication
Lube Oil	Conforms above CF class or SAE10W-30,15w-40
Lube Oil Capacity	27.6L
Battery Capacity	6-QW-80(600)*2
Fuel Type	Diesel:0#(Summer),-10#(Winter),-35#(Cold)
Fuel Consumption 25% load	18L/H
Fuel Consumption 50% load	31L/H
Fuel Consumption 75% load	46L/H
Fuel Consumption 100% load	62L/H



ALTERNATOR SPECIFICATION

Туре	4-Pole, Rotating-Field
Exciter type	Brushless, Permanent-Magnet, Pilot Exciter
Voltage regulator	Solid-State, Volts/Hz
Insulation	NEMA MG1, Class H
Material	Synthetic, Nonhygroscopic
Temperature rise	Prime 130°C, 150°C Standby
Bearing: quantity, type	1, Sealed
Coupling	Flexible Disc
Amortisseur windings	Full
Rotor balancing	125% 60 Hz, 150% 50 Hz
Voltage regulation, no-load to full-load(with < 0.5% drift due to temp. variation	3-Phase Sensing, \pm 0.25%
One-step load acceptance	100% of Rating
Unbalanced load capability	100% of Rated Standby

- NEMA MG1, IEEE, and ANSI standards compliance for temperature rise and motor starting.
- Sustained short-circuit current of up to 300% of the rated current for up to 10 seconds.
- Sustained short-circuit current enabling downstream circuit breakers to trip without collapsing the generator field.
- Self-ventilated and dripproof construction.
- Superior voltage waveform from two-thirds pitch windings and skewed stator.
- Digital solid-state.volts-per-hertz voltage regulator with ±0.25% no-load to full-load regulation.
- Brushless alternator with brushless pilot exciter for excellent load response.



MODEL: LSC315S3-6 Powered by Cummins

Controller

Audiovisual annunciation with NFPA 110 Level 1 capability. Programmable microprocessor logic and digital display features. Safeguard circuit protection standard.

12- or 24-volt engine electrical system capability.

Remote start, remote annunciation, and remote communication options. Refer to M6-46 for additional controller features and accessories.





Key Features

- 4-line back-lit LCD text display
- Five key menu navigation
- Front panel editing with PIN protection
- · LED and LCD alarm indication
- Customisable status screens
- Power save mode
- · Support for up to three remote display units
- 9 configurable inputs
- 8 configurable outputs
- · Flexible sender inputs
- · Configurable timers and alarms
- 3 configurable maintenance alarms
- Multiple date and time scheduler
- Configurable event log (250)
- · Control logic facilities
- Easy access diagnostic page
- · CAN and Magnetic Pick-up / Alt. Sensing
- · Fuel usage monitor and low fuel alarms
- Charger alternator failure alarm

- Manual speed control
- · Manual fuel pump control
- Engine exerciser
- "protections disabled" feature
- kW overload protection
- · Power monitoring
- · Load switching (load shedding and dummy load outputs)
- · Automatic load transfer
- Unbalanced load protection
- Independent Earth Fault trip
- USB connectivity
- · Backed up real time clock
- Configurable display languages
- User selectable RS232 and RS485 communications
- SMS Messaging (additional external modem required)
- · Additional display screens to help with modem diagnostics
- Integral PLC editor

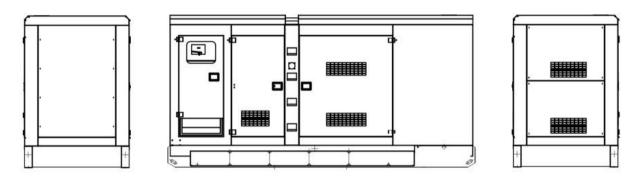


Generating Sets Standard and Optional Features

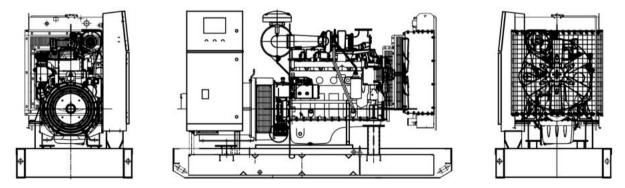
Engine	 4-stroke, water-cooled diesel engine Standard air filter Standard fuel filter Standard oil filter Oil temperature sensor Low coolant level sensor Radiator with blowing fan Industrial Grade Silencer Fuel water separator Water jacket heater (optional)
Alternator	 Class H insulation IP23 Protection Automatic Voltage Regulator (AVR) PMG excitation (optional) Single bearing alternator Class F or class B temperature rise (optional) Digital Voltage Regulator (optional) Double bearing (optional) Anti-Condensation Heater (optional) IP41 Protection (optional)
Electrical system	 Maintenance-free and anti-explosion battery Standard breaker ABB breaker (optional) ATS (optional) Battery charger (optional) GMS monitoring (optional)
Packing	 Engine manual Alternator manual Gensets operation and maintenance manual Tool kit
Baseframe	 Forklift pockets Pulling slots Earth wire protection Built-in anti vibration mountings Fuel outlet value Standard fuel tank Enlarged fuel tank (optional) Separated fuel tank (optional)
Canopy	 Weatherproof & sound-attenated canopy Sound-absorbing material Lifting lug Emergency stop button Inside silencer



Overview Dimension & Weight



LSC315S3-6 (Silent type)					
Configuration	L= Length (mm)	W= Width (mm)	H= Height (mm)	Weight (kg)	Fuel Tank Capacity(L)
Silent Type	3620	1232	2050	2850	760



LSC315E3-6 (Open type)					
Configuration	L= Length (mm)	W= Width (mm)	H= Height (mm)	Weight (kg)	Fuel Tank Capacity (L)
Open Ty pe	2680	1150	1700	1910	325



WUXI LEES POWER COMPANY LIMITED

NO.312 Highway, Luoshe Town, Wuxi, China, 214000 Tel: 86-510-85166446 Web:<u>www.leespower.com</u> Email: <u>lees@leespower.com</u>

2024 by Wuxi Lees Power Co., Ltd. All right reserved

Follow us

X

+ https://www.facebook.com/leesgenerator

in https://www.linkedin.com/company/wuxi-lees-power-company-limited/

https://twitter.com/leesgenerator

https://www.youtube.com/@leespower38